

2024 Los Angeles County Mock Trial

Team coaches must have an account in Tabroom to register their team members. All teams must complete the steps below by October 4th.

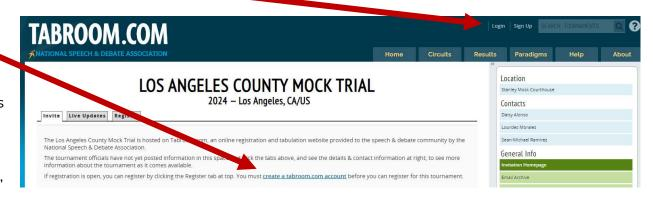
STEP ONE: Go to http://losangelesmt.tabroom.com.

Have a Tabroom account?

- Click "Log In" at the top right corner of the page and login.
- Skip to STEP THREE.

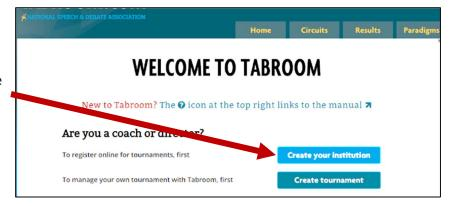
Do not have an account? Create one:


- Click on "Create a Tabroom Account" in the middle of the page.
- Fill out the information underneath the "Non-NSDA Members" heading. A phone number is required in case we need to reach you during the competition.
- You will receive an email from Tabroom.com with a verification code, to the email provided, to complete your Tabroom account. Once you complete STEP ONE go to STEP TWO.



STEP TWO: Create your school.

- Select "Create Your Institution".
- Fill out the requested information about your school. A full address or the requested NCES/CEEB numbers are not mandatory; the most important bits are the name of the school and the state.





Note: If your school also has a speech & debate program, it may ask you to confirm that you mean to create a new program instead of gaining access to the existing school account. That's in place so that if a debate coach leaves, we can give the new coach access to the program history instead of creating a new one. However, for your purposes, scroll to the bottom of the page select "You confirm this is not a duplicate program" and hit "Save School.

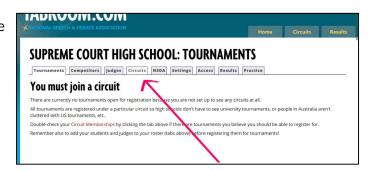
STEP THREE: Join the circuit.

Tabroom tournaments/programs are organized into "circuits." That helps you to see only the Mock Trial competition offerings relevant to your program, without having to wade through hundreds of other tournaments across the country.

- Select the CA Mock Trial circuit. Then click join.
- Click CA Mock Trial and select the Los Angeles County Mock Trial circuit.
- Click on "Register".

STEP FOUR: Enter the team roster.

- Click the 'house" icon at the top right corner.
- Click the "Competitors" tab.
- Click on "Add a new student" on the top right.
- Fill in the students' first and last name and graduation year at a minimum; the graduation year will allow you to skip this step for the student in future years. The other demographic information is optional.
- Then, hit Save Student Info and the system will allow you to enter another student.
- Once you finish you should have a complete roster of your student competitors. Go to STEP FIVE.





STEP FIVE: Enter the competition.

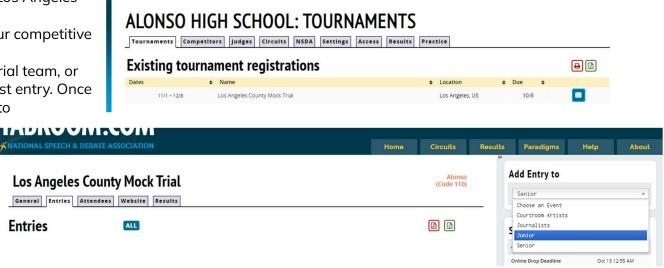
- Click the "Tournaments" tab and select the Los Angeles County Mock Trial.
- Then select the "Entries" tab. Here, enter your competitive team.

At right, select whether you are entering a trial team, or are registering a courtroom artist or journalist entry. Once you select the entry type, select "Add Entry to

Entries

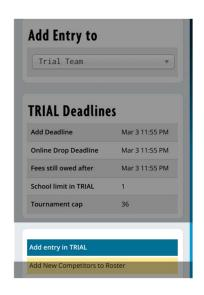
(Senior/Junior/Artist/Journalist)" at the right below the selector.

- Then, select which students from your competitor roster you wish to enter into the competition and hit "Save Entry" below.
- Forgot a student? Click the yellow "Add New Competitors to Roster" button below the "Competitors" tab to add them.



Home

Circuits





Once you're done, your entry under the Entries tab should look something like this.

- You can return to this screen to change your roster of competitors (Click the blue Edit button) or to withdraw the entry altogether (the red Trash button).
- You can also, under the Attendees tab, register any noncompeting attendees (coaches, chaperones, parents, observers) who will be at the tournament.



NOTE: If you are fielding two teams, you do not have to create a second account.

- Click "Create a new team" on the right side of the home page.
- Fill in the information required and repeat Steps Four and Five for your second team.

